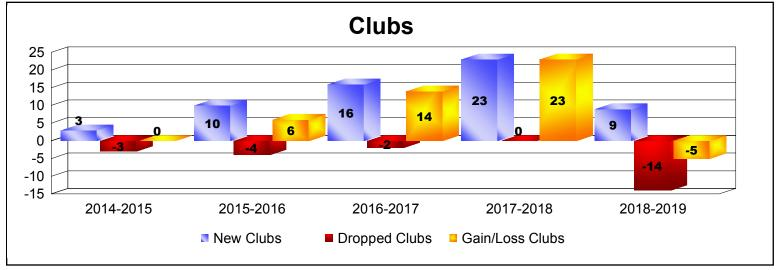
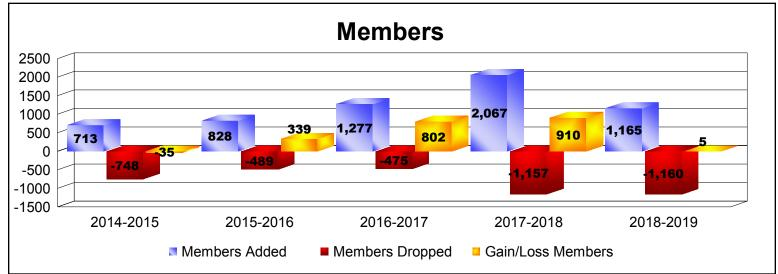
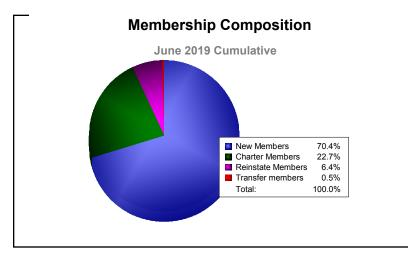
District 318 E

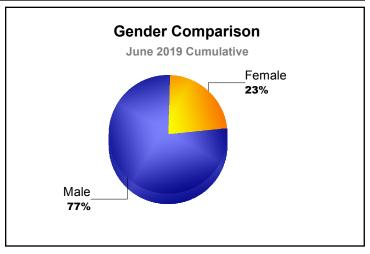
As of June 2019 Cumulative

Year	New Clubs	Dropped Clubs	Gain/ Loss Clubs	New Members	Charter Members	Reinstate Members	Transfer Members	Total Member Added	Total Members Dropped	Gain/ Loss Members
2014-2015	3	-3	0	400	194	113	6	713	-748	-35
2015-2016	10	-4	6	509	269	43	7	828	-489	339
2016-2017	16	-2	14	826	416	18	17	1277	-475	802
2017-2018	23	0	23	1154	660	243	10	2067	-1157	910
2018-2019	9	-14	-5	820	264	75	6	1165	-1160	5
Average	12	-5	8	742	361	98	9	1210	-806	404









MBR0065 Page 1 of 1 10/3/2019 3:10:00PM